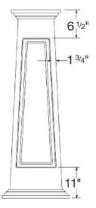
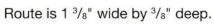
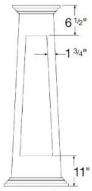
Style	Inches Trimmed from the Bottom	Inches Trimmed from the Top
Plain	Any	Any
Fluted	3"	Cannot Be Trimmed
Double Fluted	3"	Cannot Be Trimmed
Raised Panel	3"	Cannot Be Trimmed
Double Raised Panel	3"	Cannot Be Trimmed
Recessed Panel	3"	Cannot Be Trimmed
Double Recessed Panel	3"	Cannot Be Trimmed

Product Drawings









Recess is $1/2^{"}$ deep and corners are $1/4^{"}$ rounded.