

6200SERIES



There's a 6200 for Every Job.

Werner is recognized for a broad product line that provides the best climbing solutions for pro users. Our commitment to safety, productivity, and quality is recognized throughout the industry. Never satisfied with resting on past successes, Werner remains the market leader by continually enhancing and innovating its product offering.



Selecting the Right Ladder.

LADDER STYLE





SINGLE-SIDED STEPLADDER

- Industry standard stepladder has now been upgraded
- Includes LOCKTOP™ and EDGE360™

2 TWIN STEPLADDER

- Ideal for two-person jobs
- 300lbs capacity per side
- Includes LOCKTOP™ and EDGE360™

3 PLATFORM LADDER

- Large platform for long standing comfort
- Includes EDGE360™

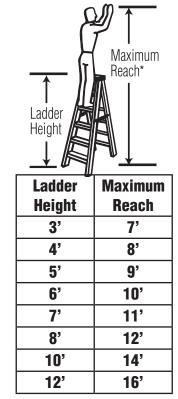


4 TRIPOD STEPLADDER

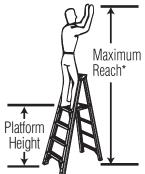
- Ideal for tight spaces
- Use between wall studs or hard to reach places
- Access on uneven ground

LADDER HEIGHT

STEPLADDERS



PLATFORM LADDERS



Platform	Maximum						
Height	Reach						
2'	8'						
4'	10'						
6'	12'						
8'	14'						
10'	16'						

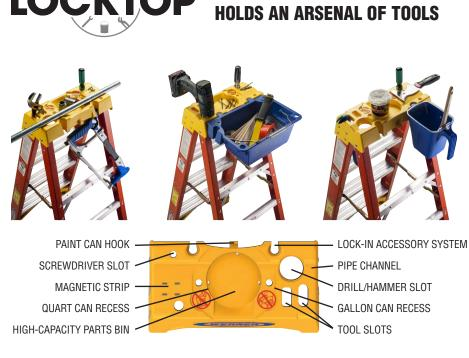
WERNER)

#1 IN LADDERS

The Best Just Got Better.



The 6200 series, trusted by professionals for its durability, is now loaded with new, advanced features to maximize your productivity.





EDG3360[™]

PROTECTION FROM EVERY ANGLE

INTEGRATED RAIL SHIELD

NEXT GENERATION LADDER TOP

Protects rail during vehicle offloading and maneuvering on the jobsite

EDGE BRACING

Supports rail and step

OVER-SIZED FEET & FOOT PADS

Stability while you work

WERNER #1 IN LADDERS

6200SERIES STEPLADDER

Available in 3', 4', 5', 6', 7', 8', 10' and 12' models



A A A A BOO IDS. LOAD CAPACITY Combined Weight of User and Materials

Type IA Duty Rating **EXTRA HEAVY DUTY/PROFESSIONAL USE**

WERNER >>>

#1 IN LADDERS

T6200SERIES **TWIN STEPLADDER**

Available in 3', 4', 5', 6', 8', 10' and 12' models



WERNER #1 IN LADDERS

Type IA Duty Rating EXTRA HEAVY DUTY/PROFESSIONAL USE

P6200SERIES **PLATFORM LADDER**

Available in 2', 4', 6', 8' and 10' models



A A A A BOO IDS. LOAD CAPACITY Combined Weight of User and Materials

Type IA Duty Rating EXTRA HEAVY DUTY/PROFESSIONAL USE

WERNER #1 IN LADDERS

FTPSERIES TRIPOD STEPLADDER

Available in 4', 6', 8', 10' and 12' models



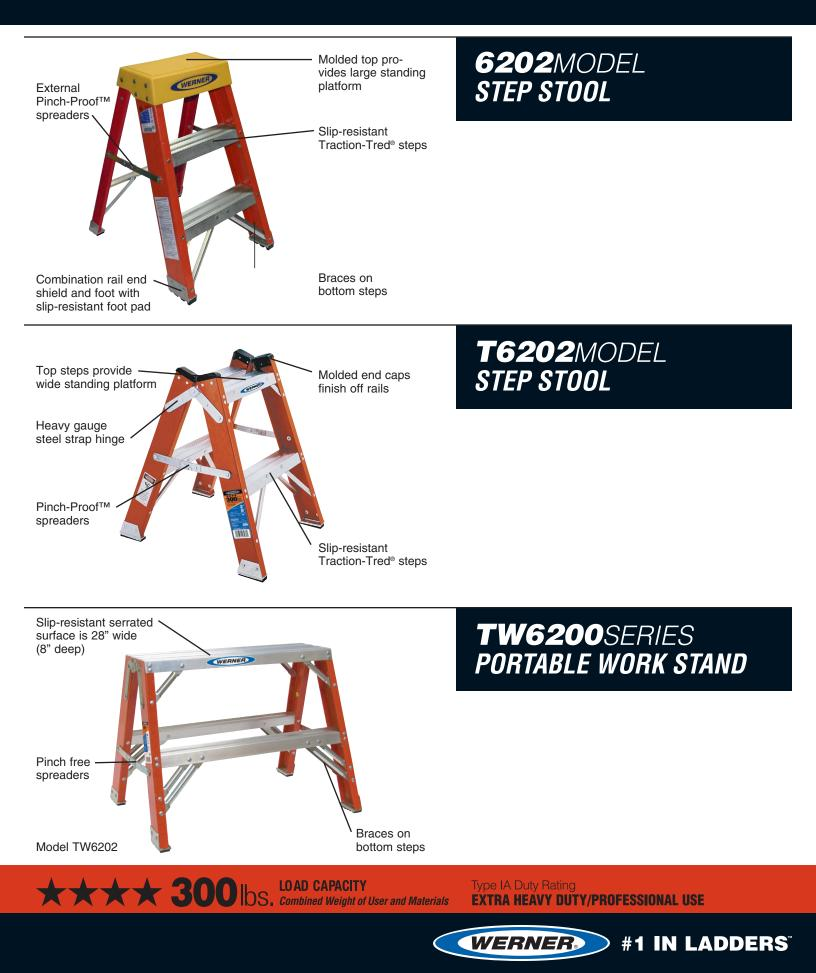
Combined Weight of User and Materials

Type IA Duty Rating
EXTRA HEAVY DUTY/PROFESSIONAL USE

WERNER #1 IN LADDERS

6200SERIES STEP STOOLS

Available in 2' and 3' models



Customize Your Ladder Top with Lock-In Accessories.





AC58-TL ToolLasso®

- Secures tools from falling
- Wraps around the grip of power tools, hand tools and caulk guns
- Locks into LOCKTOP[™] to keep tools safe and ready to use
- Compatible with the ToolLasso®
 belt clip
- AC58-TL includes 1 belt clip and 2 ToolLassos

AC27-L Paint Cup Liner

- · Disposable liner makes clean up easy
- Each AC-27L unit includes 4 liners



AC27-P Paint Cup

- Great for trim painting and cut-in applications
- Built-in magnet to secure a paint brush
- · Holds 1 quart of paint
- Can be used with disposable Paint Cup Liner AC27-L



AC56-UH Utility Hook

- Keep cords from getting tangled in your ladder
- Organize cords and keep them within reach
- Holds extension cords, air hoses, garden hoses, strands of lights, paint sprayers and other tools or project materials



AC52-UB Utility Bucket

- Expand your work surface
- · Great for jobsite or household use
- Integrated Lock-In Socket for adding Paint Cup, ToolLasso[®] or Utility Hook
- · Ideal for wet or dry applications
- Holds up to one gallon of liquid, 25 lbs. capacity



AC54-JC Job Caddy

- Holds large or odd shaped items like fluorescent bulbs or ceiling fan blades
- 4 storage compartments keep small parts separated
- Screwdriver, pliers, putty knife & towel holders
- End hook built in for increased convenience
- Integrated Lock-In Socket for adding Paint Cup, ToolLasso[®] or Utility Hook



AC50-JB-3 Job Bucket

- Increase ladder storage and maximize your work space
- Great for all trades: electrical, maintenance, plumbing, construction
- Integrated tape measure and screwdriver holders
- Top grooves hold round pipes in place
- 600 cubic inches of storage, 25 lbs. load capacity





6200SERIES STEPLADDER

Model No.	Size	Approx. Width	Approx. Spread	Approx. Cu. Ft. Per Unit	Approx. Shipping Wt. Lbs.			
6203	3'	18-1/8"	23-1/8"	2.0	13.0			
6204	4'	19-7/8"	29"	3.0	16.0	Тор:	5-3/4" x 13"	
6205	5'	21-5/8"	35-1/8"	4.1	19.0	Front Rails: Front Flange:	3-1/8" wide 1-3/16" wide	
6206	6'	23-3/8"	41-1/4"	5.3	22.0	Steps:	3" wide 1-7/8" wide	
6207	7'	25-1/8"	47-1/2"	6.6	26.0			
6208	8'	26-7/8"	53-5/8"	8.1	30.0	Rear Flange:		
6210	10'	30-3/8"	65-7/8"	12.5	39.0			
6212	12'	33-7/8"	78-1/4"	15.0	48.0			

T6200SERIES TWIN STEPLADDER

Model No.	Size	Approx. Width	Approx. Spread	Approx. Cu. Ft. Per Unit	Approx. Shipping Wt. Lbs.		
T6203	3'	18-1/8"	29"	3.1	16.0		
T6204	4'	19-7/8"	36-1/8"	4.6	19.0	Тор:	8-1/2" x 13"
T6205	5'	21-5/8"	43-1/8"	6.2	23.0	Front Rails: Steps:	3-1/8" wide 3" wide 1-3/16" wide
T6206	6'	23-3/8"	50-1/8"	8.0	27.0	Flange:	
T6208	8'	26-7/8"	64-1/8"	12.3	37.0		
T6210	10'	30-3/8"	78-1/8"	17.3	54.5		
T6212	12'	33-7/8"	92-1/8"	23.2	68.5		

P6200SERIES **PLATFORM LADDER**

Model No.	Height (Size) to Platform	Rail Length	Approx. Width	Approx. Spread	Approx. Cu. Ft. Per Unit	Approx. Shipping Wt. Lbs.	Platform:	14-5/8" x 15"
P6202	2'	4'	23-3/8"	29-3/4"	4.2	17.0		3-1/8" wide
P6204	4'	6'	26-7/8"	42"	7.2	24.0	U U	3" wide ails: 1-7/8" wide
P6206	6'	8'	30-3/8"	54-3/4"	10.9	32.0		
P6208	8'	10'	33-7/8"	66-5/8"	15.2	44.5	Rear Flange:	
P6210	10'	12'	37-3/8"	79"	20.1	55.0		

FTPSERIES TRIPOD STEPLADDER

Model No.	Size	Approx. Width	Approx. Spread	Approx. Cu. Ft. Per Unit	Approx. Shipping Wt. Lbs.	Тор:	5-3/4" x 13"
FTP6204	4'	31"	30-1/2"	3.7	17.0	Front Rails:	3-1/8" wide
FTP6206	6'	36"	43-3/4"	6.8	23.0	Flange:	1-3/16" wide 3" wide 1-1/2" square (4' to 8') 2" square (10' and 12')
FTP6208	8'	40"	57"	10.1	31.0	Steps: Rear Rail:	
FTP6210	10'	51"	71"	17.6	42.0		
FTP6212	12'	54"	77-3/4"	22.6	51.0		

6202MODEL STEP STOOL

Model No.	Size	Approx. Width	Approx. Spread	Approx. Cu. Ft. Per Unit	Approx. Shipping Wt. Lbs.
6202	2'	17-1/4"	19-1/2"	1.4	9.0
Top: Front Rails:	5-5/8" x 12-3/8" 3-1/8" wide	Front Flange Steps:	e: 1-3/16" wide 3" wide	Rear Rails: Rear Flange:	1-3/4" wide 1-3/16" wide 5/8" wide front

T6202MODEL TWIN STEP STOOL

	Model No.	Size	Approx. Width	Approx. Spread	Approx. Cu. Ft. Per Unit	Approx. Shipping Wt. Lbs.	
	T6202	2'	21-1/8"	23"	2.1	11.5	
S	teps: 3" wide	Rails:	3-1/8" wide	Flange: 1-3/16" wi	de		

S	teps:	3" wide	Ra	ails: 3	3-1/8" wide	Flang	ge: 1-3/16"	wide

TW6200SERIES PORTABLE WORK STAND

-						
	Model No.	Size	Approx. Width	Approx. Spread	Approx. Cu. Ft. Per Unit	Approx. Shipping Wt. Lbs.
	TW6202	2'	31-1/4"	22-1/4"	3.0	17.0
	TW6203	3'	32-3/4"	29-3/4"	4.7	24.0
	ор: 8" x 28"	Front Ra	ails: 3-1/4"wide	Front Flange:	1-3/16" wide Steps	: 3" wide



Werner Co. 93 Werner Rd. Greenville, PA 16125-9499 Phone: 888-523-3371 Fax: 888-456-8458 www.wernerco.com